

Turkish Journal of Agriculture - Food Science and Technology

Available online, ISSN: 2148-127X | www.agrifoodscience.com | Turkish Science and Technology

Seed Yield and Some Agricultural Traits of Cowpea (*Vigna unguiculata* L. Walp.) Grown with Different Densities as a Double Crop

Mehmet Can^{1,a}, İlknur Ayan^{1,b,*}, Hussein Abdulkadir Omar^{2,c}, Zeki Acar^{1,d}, Gülcan Kaymak^{1,e}, Hanife Mut^{3,f}

¹Department of Field Crops, Faculty of Agriculture, Ondokuz Mayis University, 55270 Samsun, Turkey

²Faculty of Agriculture, Zamzam University of Science and Technology, Mogadishu, Somali

³Department of Field Crops, Faculty of Agriculture and Natural Science, Bilecik Şeyh Edebali University, 11000 Bilecik, Turkey *Corresponding author

ARTICLE INFO	A B S T R A C T
Research Article	In addition to the good adaptation of high temperatures and poor soils, cowpea (<i>Vigna unguiculata</i> L.) can be a good source of forage for livestock. This study was carried out to determine seed yield
	and some agronomical parameters of cowpea grown in different row spaces as double crop in
Received : 02/03/2020	Samsun ecological conditions. In the experiment, forage cowpea cultivar Ulkem and Line H-8
Accepted : 14/07/2020	grown in four row spaces (20, 35, 50, 65 cm) in a Randomized Split Block Design with three replications. Seeds were sowed after harvesting wheat at July 13, 2017 and 15 July 2018. Seed
	harvest was made at October 20, 2017 and November 5, 2018. The results showed that seed yields
	ranged from 765 to 2178 kg ha ⁻¹ in 2017 and 397 to 1464 kg ha ⁻¹ in 2018. 1000 seed weight ranged from 161.17 to 183.93 g in 2017 and 146.40 to 160.90 g in 2018. In 2017 and 2018, mature pod
Keywords:	ratio were $65.7 - 85.8$, $30.0 - 60.3\%$ respectively. Pod number per plant was between $5.66-15.00$
Cowpea	pods/plant in 2017, 9.50-16.25 pods/plant in 2018. Seed number per pod was ranged from 8.80 to
Row Space Double Crop	12.43 seeds/pod in 2017, from 8.00 to 11.50 seeds/pod in 2018. Though the highest seed yields were obtained from 20 cm row space, it is risky cultivated cowpea for seed production as double
Seed Yield	crop in Samsun conditions because of earlier autumn rainfall and high humidity.
Mature pod ratio	
^a vir.mehmet@gmail.com	http://orcid.org/0000-0003-0230-6209 b log ilknuray@omu.edu.tr b http://orcid.org/0000-0002-5097-9013
°절 xusni015@gmail.com	0 http://orcid.org/0000-0002-0805-9272 4 view of the second se
°🔄 gulcankaymak92@gmail.com	Image: http://orcid.org/0000-0002-0915-0529 Image: Content of the second sec
	This work is licensed under Creative Commons Attribution 4.0 International License

Introduction

The cowpea (Vigna unguiculata L.) is an important legume widely cultivated in tropics and subtropics for forage, green pods and grains (Ali et al., 2004). Cowpea is usually better adapted to drought, high temperatures and other biotic stresses compared with other crops (Kuykendall et al., 2000; Martins et al., 2003). However, the growth and development of many cowpea cultivars are affected by drought and high temperatures, especially during floral development (Dadson et al., 2005). The biggest technical constraint in livestock production in Turkey is forage deficiency especially during the summer period when pasture vegetation is dry. So there is a need for new warm-season forages to fill the forage gap in this period. Cowpea hay is a nutritious balanced fodder for animals (Singh et al., 2003) and has a great function in feeding animals. Having a high nutritive value of green forage cowpea, hay contains 14-21% crude protein, while the seeds have the rate of 18-26% crude protein. It was stated that cowpea is grown alone for forage yield. However, it could be grown mixed with maize, sorghum and millets for silage (Ismail and Hall, 2000; Basaran et al., 2011; Ayan et al., 2012). Cowpea can be grown as the main crop or double crop for the aim of forage production in agricultural system in Turkey. The aim of this study is to determine the forage yield and some agricultural traits of cowpea grown as double crop with different row spacing in the ecological conditions of Samsun.

Materials and methods

The study was carried out according to factorial design at randomized blocks with 3 replicates in Samsun (Turkey) ecological conditions in 2017 and 2018. In the experiment, Cv. Ulkem and Line H-8 were grown with four different row spaces (20, 35, 50, 65 cm). The texture experimental area was clay (56.3), organic matter was medium (2.68), pH nötr (6.89), P_2O_5 content good (22.89 kg/da) and without salt (0.52). Throughout the vegetation period (from July to October) of 2017 and 2018 total rainfall were 77.5 and 283.6 mm, mean temperature was 22.1°C and 22.9°C, average relative humidity was 63.68% and 65.2%. Climate diagrams are given in Figures 1 and 2 that related to precipitation and temperature in 2017 and 2018. Cowpea

seeds were sown after harvesting wheat crop in the mid of July and the harvest were made 20 October in 2017 and 30 October 2018. Irrigation process was made 5 times in 2017 and 3 times in 2018. In the study seed yield, mature pod ratio, 1000 seed weight, pod number per plant, seed number per pod were investigated. All data obtained from this study was analysed by using SPSS 25.0 program. The differences amongst the mean values were calculated according to Duncan test.

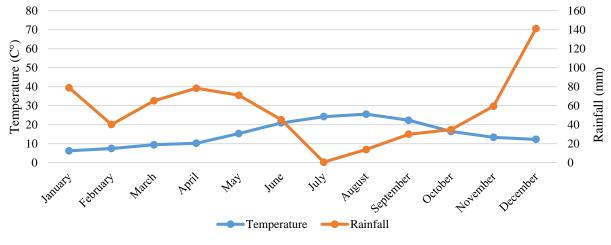


Figure 1. Climatic diagram of Samsun in 2017

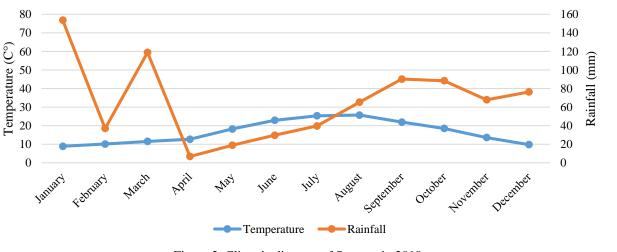


Figure 2. Climatic diagram of Samsun in 2018

Results and Discussion

Seed Yield and 1000-Seed Weight

Regard the seed yield, significant differences were determined between genotypes and row spaces both 2017 and 2018. The highest seed yield was obtained from Cv. Ulkem grown with 20 cm row space both 2017 and 2018 as 2179 and 1464 kg ha⁻¹, respectively (Table 1). As the mean of row spaces, Cv. Ulkem gave higher seed yield than those of the Line H-8. Wider row spaces caused decreasing of seed yield for both genotypes. Seed yield was higher due to the presence of more plants in the unit area in 20 cm row spacing. Seed yields were lower in 2018 compare to 2017 (Figure 3). In 2018, during the seed ripening period, both precipitation and higher temperatures encouraged plants to grow vegetatively. Consequence of this, pod ripening rate and seed yield was decreased (Figures 1 and 2; Table 2).

Some previous studies seed yield of cowpea was determined between 751-1420 kg ha⁻¹ (Peksen and Artik, 2004; Basaran et al, 2011). Ozturan and Gulumser (2004), obtained the highest seed yield (2731 kg ha⁻¹) from the lowest 825 cm) row space when cowpea grown as main crop in Samsun conditions. A thousand seed weight of Cv. Ulkem was higher than the Line H-8 in both years. While the effect of row spaces on 1000 seed weight was significant in 2017, it was insignificant in 2018 (Table 1). Genotypes, environmental conditions, main or double crop conditions can be easily effected on 1000 seed weight of cowpea (Atis, 2000; Basaran et al, 2011). Those researchers were determined 1000 seed weight of cowpea as 129.3-233.2 g.

Mature Pod Ratio, Pod and Seed Numbers

Some of the pods were immature at the harvest time, because the experiment was carried out in double crop conditions. Mature and immature pods weighed up separately in order to calculate mature pod ratio. In terms of mature pod ratio, there were significant differences between the genotypes and row spaces in both years. Cv. Ulkem gave higher mature pod ratio than those of the Line H-8 in both years. Mature pod ratio of Cv. Ulkem were 80.9 and 55.3%, respectively in 2017 and 2018. In general, mature pod ratio decreased as row spacing expanded (Table 2). As reflects of mature and immature pod yields, Cv. Ulkem had higher mature pod ratio in both years. Mature pod ratio is pothyeard environmental conditions. Thus, as the result of suitable

conditions mature pod ratio of Cv. Ulkem was reached to 85.8% 20 cm row spacing in 2017. Regard to pod number per plant, significant differences were determined between genotypes in 2017 and amongst the row spacing in both years. Cv. Ulkem has more pod number as average of 10 than the Line H-8 in 2017, but average pod number of the Line H-8 has reached to 12.63 and exceeded to Cv. Ulkem in 2018. Though differences were significant, according to the row spacing variation of the figures was not consistent (Table 2). Pod number of cowpea was varied between 9 and19 in some previous studies (Gulumser et al, 1989; Ozturk, 2010). Consider the seed number little variation was determined between the genotypes and row spacing. Mean seed number was 9-11 in per pod (Table 2).

Genotypes	Dow Spaces (am)	Seed Yiel	d (kg ha ⁻¹)	1000 Seed Weight (g)		
	Row Spaces (cm) —	2017	2018	2017	2018	
Cv. Ulkem	20	2178.5ª	1463.6 ^a	183.93ª	160.90	
	35	1446.4 ^b	1045.3 ^{ab}	181.44^{ab}	156.90	
	50	1336.3 ^{bc}	780.3 ^{bc}	174.24 ^b	154.30	
	65	1441.9 ^b	594.4 ^{bc}	179.09 ^{ab}	153.85	
	Mean	1600.8 ^A	970.9 ^A	179.67 ^A	156.48 ^A	
Line H-8	20	1223.3 ^{bc}	589.9 ^{bc}	155.41 ^{cd}	147.10	
	35	1206.1 ^{bc}	524.2 ^{bc}	161.17 ^c	146.40	
	50	861.5 ^{bc}	447.8 ^c	168.42 ^{bc}	155.70	
	65	765.5°	396.7°	165.71 ^{bc}	153.15	
	Mean	1014.1 ^B	489.6 ^B	162.68 ^B	150.58 ^B	

Table 1. Seed yield and 1000-seed weight of cowpea*

*There is no difference (P≤0.05) amongst the values indicated same letters within the same column.

Table 2. Mature pod ratio, pod and seed numbers of cowpea*

Genotypes	Row Spacing	Mature Pod Ratio (%)		Pod Number/Plant		Seed Number/Pod	
	(cm)	2017	2018	2017	2018	2017	2018
Cv. Ulkem	20	85.8 ^a	60.3 ^a	5.66 ^b	9.50°	11.20 ^{ab}	8.90
	35	81.7^{ab}	56.7 ^{ab}	10.00 ^{ab}	11.75 ^{bc}	11.13 ^{ab}	11.20
	50	78.5 ^{ab}	54.3 ^{ab}	15.00 ^a	11.35 ^{bc}	8.80^{b}	10.00
	65	77.7 ^{ab}	49.9 ^{ab}	9.33 ^{ab}	10.85 ^{bc}	12.43 ^a	9.60
	Mean	80.9 ^A	55.3 ^A	10.00 ^A	10.86	10.89	9.93
Line H-8	20	79.1 ^{ab}	43.7 ^{ab}	7.00 ^{ab}	16.25 ^a	10.47 ^{ab}	11.50
	35	76.9 ^{ab}	42.2 ^{ab}	6.00^{b}	13.85 ^{ab}	12.02 ^a	11.40
	50	70.0 ^{ab}	39.9 ^{bc}	7.00 ^{ab}	9.80 ^c	10.13 ^{ab}	8.00
	65	65.7 ^b	30.0 ^c	9.66 ^{ab}	10.60 ^{bc}	11.67 ^a	8.70
	Mean	72.9 ^B	38.9 ^B	7.41 ^B	12.63	11.07	9.90

*There is no difference ($P \le 0.05$) amongst the values indicated same letters within the same column.

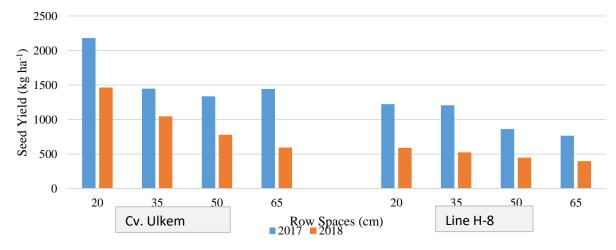


Figure 3. Seed yield of cowpea in 2017-2018

Conclusions

In the future farming system, importance of cowpea known as resistant to high temperature and drought is likely to increase due to changing climatic conditions. It can be said that double crop system is risky for seed production because of earlier autumn rainfall and high humidity. Despite everything, someone wants to produce cowpea seed in double crop production system, Cv. Ulkem can be recommended to grown with 20 cm row spacing in central black Sea region of Turkey.

Acknowledgment

2017 data of this study was used as Master Thesis by Husein Abdulkadir Omar

References

- Ali Y, Aslam Z, Hussain F, Shakur A. 2004. Genotype and environmental interaction in cowpea (*Vigna unguiculata* L.) for yield and disease resistance. Int. J. Environ. Sci. & Tech.1:119.
- Atış İ. 2000. Hatay Ekolojik Koşullarında İkinci Ürün Olarak Hasıl Amacıyla Yetiştirilebilecek Börülce (Vigna sinensis L.) Ekotiplerinin Verim Ve Verim Unsurlarının Belirlenmesi. Yüksek Lisan Tezi, Mustafa Kemal Üniversitesi, Fen Bilimleri Enstitüsü, 63s, Hatay.
- Ayan I, Mut H, Basaran U, Acar Z, Onal Asci O. 2012. Forage potential of cowpea (*Vigna unguiculata* L. Walp.) Turkish Journal of Field Crops, 17(2): 135 – 138.
- Basaran U, Ayan İ, Acar Z, Mut H, Onal Asci O. 2011. Seed yield and agronomic parameters of cowpea (*Vigna* unguiculata L.) genotypes grown in the Black Sea Region of Turkey. African Journal of Biotechnology, 10(62): 13461-13464.

- Dadson RB, Hashem FM, Javaid I, Joshi J, Allen AL, Devine TE. 2005. Effect of water stress on the yield of cowpea (*Vigna unguiculata* L. Walp.) genotypes in the Delmarva region of the United States. Journal of Agronomy and Crop Science, 191(3), 210-217.
- Gülümser A, Tosun F, Bozoğlu H. 1989. Samsun Ekolojik Şartlarında Börülce Yetiştirilmesi Üzerinde Bir Araştırma. O.M.Ü. Ziraat Fakültesi Dergisi, Cilt: 4, No: 1-2, 49-65s, Samsun.
- Ismail AM, Hall AE. 2000. Semidwarf and standard-height cowpea response to row spacing in different environment. Crop. Sci., 40:1618-1623.
- Kuykendall LD, Hashem FM, Dadson RB, Elkan GK. 2000 Nitrogen fixation. In: J. Lederberg, ed. Encyclopedia of Microbiology, vol. 3, pp. 329—404. Academic Press, New York.
- Martins LMV, Xavier GR, Rangel FW, Ribeiro JRA, Neves MCP, Morgado LB, Rumjanek NG. 2003. Contribution of biological nitrogen fixation to cowpea: a strategy for improving grain yield in the semi-arid region of Brazil. Biology and fertility of soils, 38(6), 333-339.
- Ozturan Y, Gulumser A. 2004. The effects Of Raw Spacing and Nitrogen Fertilization on Yield and Yield Components Of Cowpea (*Vigna unguiculata* L. Walp.) Journal of Agriculture Faculty, OMU., 19(3): 41-49.
- Ozturk D. 2010. Ordu Ekolojik Koşullarında Yetiştirilebilecek Börülce (*Vigna sinensis* L.) Ekotiplerinin Bazı Fizyolojik ve Morfolojik Özellikleri ile Verim ve Verim Öğelerinin Belirlenmesi. Ordu Üniversitesi Fen Bilimleri Enstitüsü, Yüksek Lisans Tezi S: 82, Ordu.
- Singh BB, Ajeigbe HA, Tarawali SA, Fernandez-Rivera S, Abubakar M. 2003. Improving the Production and Utilization of Cowpea as Food and Fodder. Field Crops Res. 84:169.